DAILY FUTURES Tuesday 28th October 2014

Currencies – EUR, GBP, USD

There are new orders for today.

For some reason we didn't include Nymex Crude Oil when it entered 16-10-14 - we do apologise for this oversight and have updated it now. This entered 16-10-14 and the initial stop is still in force.

Entries:

Exits: Wheat

The colour coding we are currently using is as follows:

Amended orders or stops Retained Orders or stops – no change New working orders Immediate action required Short Sell Change Contract Specifications

OPEN POSITIONS:

ROLLOVERS: Code Contract ACTION Action NEW Expiry

Rollover needs to occur because the contract expires on a specified date and needs to be either sold or settled. To Roll a contract over is actually a misnomer - the process is to sell the current contract at market value and buying the next contract at market value.

STOPS:	Code	e Contract	t OLD	ACTION	NEW	EXPIRY
Amended						
Feeder Cattle	FC	GFV4-Oct 14	238	Amend	235	30-10-14

For those who wish to use CFD's over the Futures Contracts to reduce their trade risk, the following CFD's are available:

Feeder Cattle No CFD

Retained

Corn	С	ZCZ4-Dec 14	343	Retain	343	28-11-14
Nymex Crude	CL	CLZ4-Dec 14	79.38	Retain	79.38	20-11-14
Platinum	PL	PLF5-Jan 15	1236	Retain	1236	31-12-14
Soybeans	S	ZSX4-Nov 14	915.75	Retain	916.75	31-10-14

For those who wish to use CFD's over the Futures Contracts to reduce their trade risk, the following CFD's are available:

Corn	CORNDEC14	343	Retain	343	26-11-14
Nymex Crude	OILUSDEC14	79.38	Retain	79.38	18-11-14
Platinum	PLATINUMJAN15	1236.6	Retain	1236.6	29-12-14
Soybeans	SOYBEANSNOV14	916.75	Retain	916.75	29-10-14

WORKING ORDERS:

CANCELLED ORDERS:

Name:	Code	Contract	Direction	Entry	Stop Loss Expiry
Amende	ed				

Retained

Brent Crude Oil	BC	LCOZ4-Dec 14	Buy	89.12	82.93	20-11-14
Soybean Oil	BO	ZLZ4-Dec 14	Buy	34.22	31.52	28-11-14
White Sugar	LSU	WZ4-Dec 14	Buy	434.20	419.30	14-11-14
NY Harbour	HO	HOZ4-Dec 14	Buy	254.29	241.56	28-11-14
White Sugar	LSU	WZ4-Dec 14	Buy	434.20	419.30	14-11-14
RB Gasoline	RB	RBX4-Nove 14	Buy	228.54	217.72	31-10-14

For those who wish to use CFD's over the Futures Contracts to reduce their trade risk, the following CFD's are available:

4
4
4
4
4 4

NEW ORDERS:

Name	Code	Contract	Direction	Entry	Stop Loss	Expiry

For those who wish to use CFD's over the Futures Contracts to reduce their trade risk, the following CFD's are available:

Trade Risk and Margin

We have been including the Trade Risk in the charts for people to be able to judge the comfortable Position size to fit with their trade risk parameters.

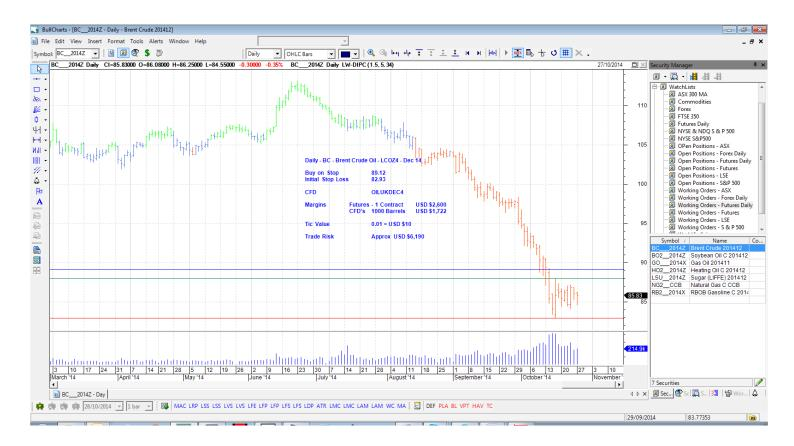
How to read this and adapt to your individual circumstances - the number of CFD's shown is equivalent to the Futures Contract Size. Calculate your own trade risk as a ratio of the posted Contract Trade risk and adjust the number of CFD's accordingly

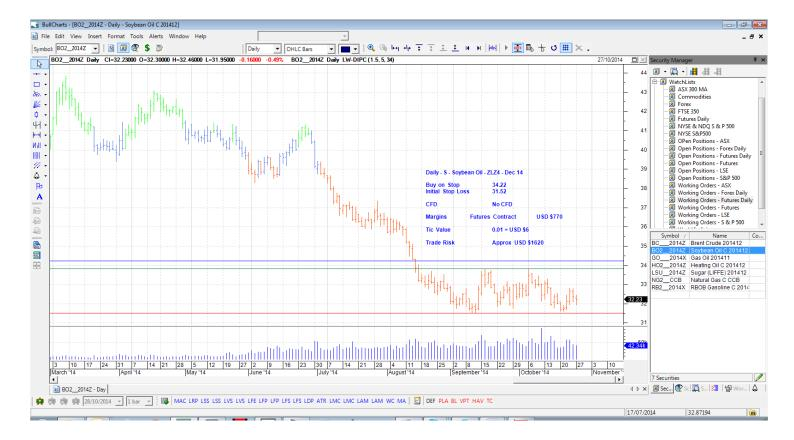
Name	Code	Contract	# of CFD's	Trade Risk	Margin
Brent Crude Oil	BC LCO	Z4-Dec 14 C14	1 Contract 1000 Barrels	USD \$6,190	USD \$2,600 USD \$1,722
Soybean Oil	BO ZLZZ No CFD	1-Dec 14	1 Contract	USD \$1,620	USD \$770
Gasoil	GO FPX4 GASOILUI	4-Nov 14 KNOV14	1 Contract 100 Metric Tons	USD \$4,075	USD \$2,300 USD\$1,472
Heating Oil	HO HOZ HEATING	4-Dec 14 OILDEC14	1 Contract 42,000 Gallons	USD \$5,346	USD \$3,795 USD \$2,103
RB Gasoline		-Nov 14 EUSNOV14	1 Contract 42,000 gallons	USD \$4,544	USD \$3,850 USD \$1,843
White Sugar	LSU WZ4 No CFD	-Dec 14	1 Contract	USD \$735	USD 1,311

To clear up any confusion over the OIL CFD's OILUK represents Brent Crude (British North Sea Oil and its contract code "LCO" is for London Crude Oil) and OILUS represents Nymex Light Sweet Crude (West Texas Intermediate known as both CL & WTI).

The Futures Contract for Heating Oil was renamed from Heating Oil to NY Harbour ULSD, the Code for this remains the same though - HO. The CFD remains the same name. There has been some confusion over this change.

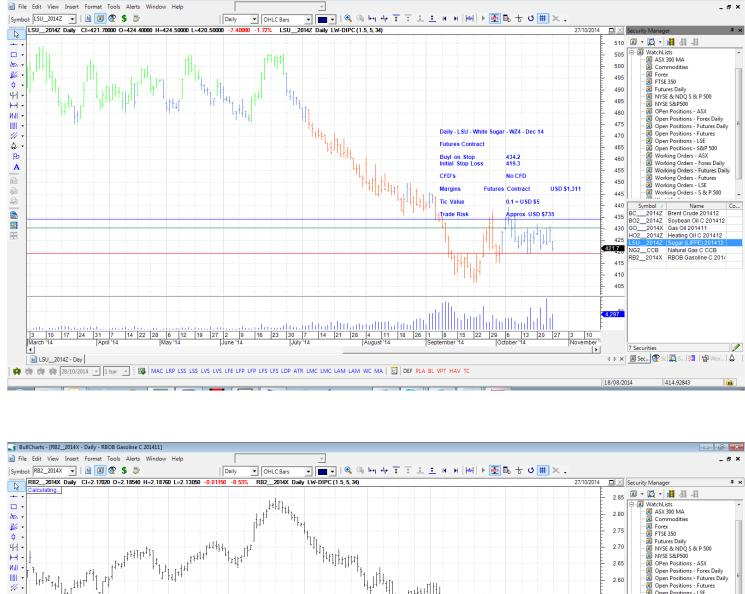
CHARTS:











J X

BullCharts - [LSU_2014Z - Daily - Sugar (LIFFE) 201412]

